




### Home Seller Guide

TEAM LETELLIER
COLDWELL BANKER REALTY

Offering a quality boutique experience with the exposure and marketing that is second to none!



### 10 STEPS TO SELLING YOUR HOME

Ready to learn about what it takes to sell your home? While it may seem like a lot of daunting tasks, I am here to help guide you and make the process easy and effortless.



### Selling Your Home Virtually

If you are relocating and can't be here with me, we have the necessary tools available to keep all parties safe during the sale of your home.

Here are some options to working with your agent virtually:

Virtual Consultations & Meetings

Virtual Home Tours

Virtual Open Houses

E-Signatures For All Contracts

**Electronic Home Inspection Reports** 



### FIND YOUR MOTIVATION

Selling your home is a big decision. You will most likely be leaving a place you made a home and it can be tough to let go.

Spend some time talking with your family about all the reasons you want to sell and make sure this is the right decision for you, as you do not want to get too far into the selling process and have a change of heart. It can get costly to change your mind.

Once you have made the decision to sell your home, you will want to first call your current lender provider and discuss your current finances about your home. Find out how much equity you have in your home, deduct selling expenses, and make sure to have some cash for making any necessary home improvements. Also make sure that you have enough equity to put in to your new home.

### Questions To Ask Yourself When Selling

- What is your time-frame to move?
- What is your budget for pre-listing home improvements?
- What is the minimum sales price you will accept?
- Do you have a plan a & b to where you will move next?

### HIRE A LICENSED AGENT

There is a lot that goes into selling a house, from marketing, to dealing with potential buyers, the tedious paperwork and closing on the home.

The process can be daunting unless you decide to hire a professional real estate agent. They have the training, resources and pull to make the home selling process significantly smoother. They may even help you get a great return on investment.

If you have decided to hire an agent to take care of all this for you, it is important to hire one that you feel will represent your home best and get it sold quickly and for top dollar.

#### WHAT A LISTING AGENT DOES FOR SELLERS

Price Your Home Competitively

Market Your Home Across Multiple Mediums

Negotiate Offers & Terms

Schedule Showings

Guide You Through The Escrow Process

Make Sure All Deadlines And Terms Of The Agreement Are Met

Plus so much more



# Why Sellers Choose To Work With Team Letellier

Hey there, so nice to meet you! We here at Team Letellier provide professional full attention to each individual we work with.



We will be at your side every step of the selling process and do everything to make the process smooth and enjoyable for you.



Christy Harlandar is very knowledgeable, professional, warm and genuinely has your best interest. She is 100% invested and her communication/follow through is exceptional. I wish all individuals shared her worth ethics and positivity. We are very fortunate to connect with Christy and can't thank her enough for her dedication. -Anne D.

### COMPLETE HOME IMPROVEMENTS



Preparing to sell your home typically takes some work. Whether that's your own sweat equity with some deep cleaning and home repairs, or some professional improvements, you will need to get your home in top shape if you expect top dollar.

You want buyers to fall in love with your home, like you did when you first bought it. So spend some time getting your home move-in ready, in a way that will appeal to the broadest range of potential buyers. Like painting that deep purple wall a more neutral color.

You will also want to think about getting a home inspection before you put your home on the market. A pre-inspection can help you avoid surprise repairs or issues with the home, that may turn away buyers. Buyers will most likely hire an inspector of their own and the more issues they find, the more turned off they may be with your home and back out of the offer.

#### HOME IMPROVEMENT CHECKLIST

Replace single pane windows with energy efficient ones	Cut back over-grown trees
Paint walls neutral colors	Add some seasonal flowers in pots
Switch out dated kitchen hardware to more modern ones	Get rid of popcorn ceilings
Upgrade your appliances or replace with stainless steal	Get your home professionally cleaned
Get floors and carpets professionally cleaned	Organize your closets and clear out personal items
Power wash the driveway and porch	Get rid of any funky odars

## PRICE YOUR HOME COMPETITIVELY

Finding the right listing price for your home can be a challenge, but it's one of the most important factors in a successful home sale.

Homes that are accurately priced are more likely to sell in a timely manner. According to Zillow research, 57 percent of homes nationwide sell at or above listing price when they accept an offer in the first week. In the second week on the market, that drops to 50 percent and trends downward as the weeks go on.

Your agent will have all the tools available to know exactly where to price your home.

### Strategies Used:

5 01 00 0 5 1 0 5 0 5 0 1
List Strategy 1 Here
List Strategy 2 here
List Strategy 3 Here
List Strategy 4 Here
List Strategy 3 Here

### STAGE YOUR HOME

Staging your home to sell is an important part of the sales process. According to Forbes, for every \$100 you put in to staging, you should see a return of \$400. So if you are wanting to sell for top dollar, you might want to consider this important step.

Buyers expect to walk into a home and envision what it would be like for their family to live there. Therefore, you should do your best to make the home inviting and as neutral as possible. Highlight your home's strengths and downplay its weaknesses to appeal to the largest pool of prospective buyers.

Start with a few things that you can easily do yourself. Declutter, clean and depersonalize: Too much stuff in a room can make your home feel small, crowded and lacking in storage. And having too many personal items, like family photos, can make it hard for buyers to picture themselves living in the home.

But, home staging is more than just cleaning and getting rid of clutter. You may want to opt to hiring a professional stager if you are really looking to sell your home for top dollar.

A professional home stager has the design latent, knowledge of local trends, and resources to ensure all areas of the home are presented in a manner that showcases the greatest value and appeal.

Staging your home is about creating an inviting space that attracts a majority of potential homebuyers, which provides you with an amazing opportunity to sell your house at the best price.

### Action Plan

STEPS TO ORGANIZE AND STAGE	DEADLINE:
	-
	-
	-

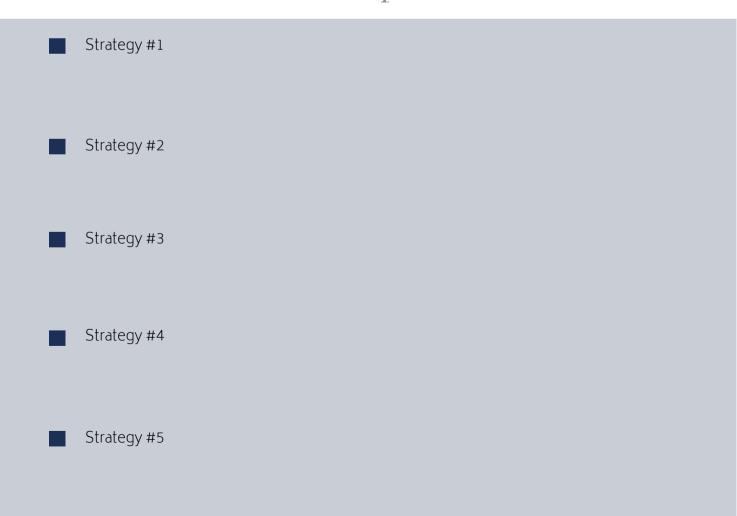
### MARKET YOUR HOME EFFECTIVLY

Once your home is ready for buyers, the next step is getting your listing in front of as many buyers as possible.

To do so, your agent will hire a photographer to get professional photos, set up your home on the MLS, and begin to advertise your home.

All agents have different ways of marketing your home. It is important to ask your agent what their marketing plan is.

### How We Effectively Market Our Sellers Homes For Top Dollar





# RECEIVE OFFERS & NEGOTIATE

At this stage, your home is now on the market and potential buyers are making appointments for showings and they are ready to make an offer.

If you priced your house competitively, you should soon receive an offer, if not multiple offers. If offers are lower than your asking price, don't hesitate to make a counteroffer or ask for full price. You can also change any of the terms in the offer that better suits you. Buyers like to "test the waters" to see how you might respond, while still making room for negotiation.

Once an offer is accepted, it is signed and legally binding. It is important that your offer contain all requirements as there will be no going back to make changes.

#### Negotiable Contract Terms

SALES PRICE

**CLOSING DATE** 

WHO PAYS FOR TERMITE INSPECTION

TRANSFER FEES

**HOME REPAIRS** 

AMOUNT OF DAYS FOR INSPECTIONS

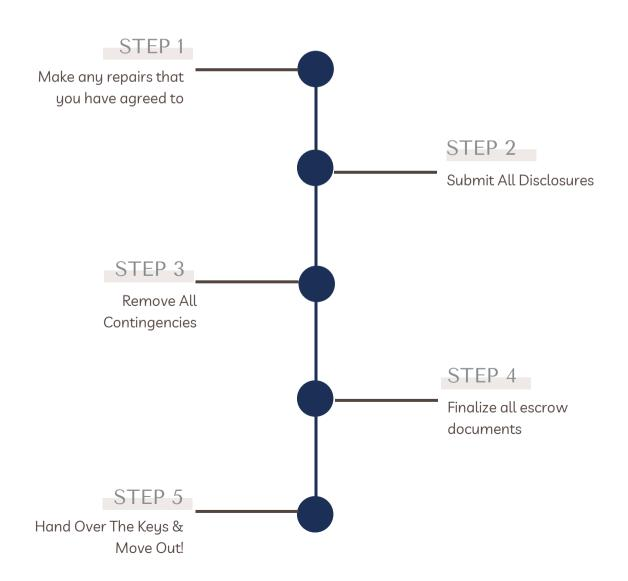
### Final Steps To Close

After an offer is accepted, it's time to prepare for closing. In this step, the buyer will have the opportunity to do a home inspection, finalize their financing, and your home will be appraised if the buyer is using a lender.

Be prepared that each of these steps can come with some setbacks. The buyer might back out of the deal if something major is found during the home inspection. The buyer could also lose their financing and lastly, your home could come under value or over value during the appraisal and cause some issues.

This is why it is so important to have an agent by your side to help you avoid these hurdles and get your home sold quickly and with ease.

Below are the final steps you will need to take to close on your home:



### LET'S DO THIS!

Congratulations! You have just sold your home.

Still have some questions? Ready to sell your home? Want to know what your current home is worth? Great! Let's discuss. Message me, call me, email me. You have my contact information below.

With me as your agent, you will never have to go down the long road of selling your home with doubts or confusions. I will continuously be right by your side every step of the way. Let's Do This!

"Don't wait for the right opportunity. Create it." - (Inknown

207.590.1776 teamletellier@gmail.com



TEAM LETELLIER OF COLDWELL BANKER REALTY





